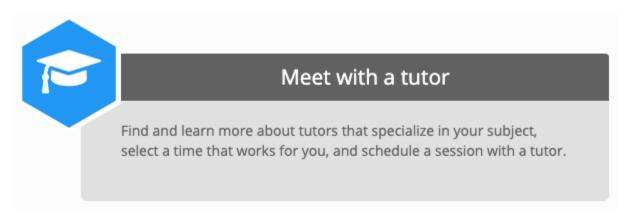
How to Make an Online Appointment with an Upswing Tutor

<u>Click here</u> to access the Upswing login page.

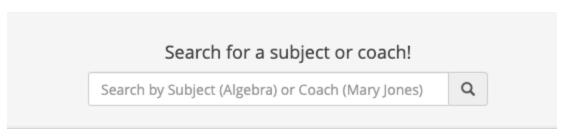
When using a UT Tyler campus computer, students will automatically be logged in after following the link and clicking "Log In Now!"

When using a personal computer, follow the link, click "Log In Now!" and enter Patriot student credentials when prompted.

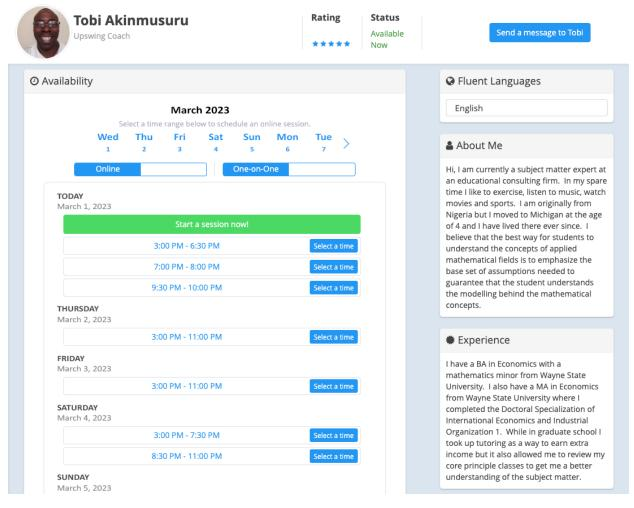
Select Meet with a Tutor on the homepage, or click on Tutoring on the left-hand side of the blue panel:



Use the search bar at the top to search for a subject, specific course, or the name of a tutor:



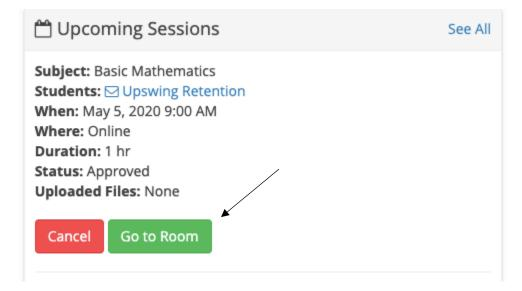
Select a tutor from the search results to see their profile, qualifications, star rating, and tutoring schedule:



Next, you can message the tutor, schedule a session, or have an immediate session (when available).

After you schedule or start an immediate session, you will receive a request to enter the tutoring session.

Once your session is about to start, click "Go to Room" in your "Upcoming Sessions" section on your profile:



When you enter the tutoring session, you'll be able to start talking to your tutor:

